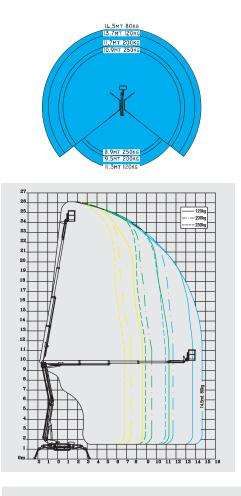


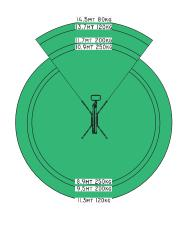


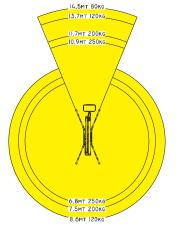


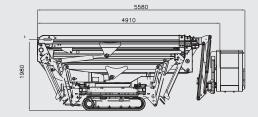


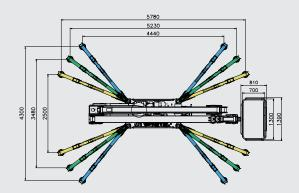
SA26

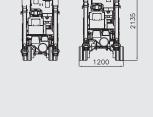


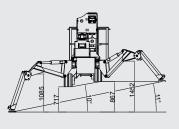














RUTHMANN Italia S.r.I. Via Santa Maria del Piano di Sotto 91 47854 Montescudo (RN) - ITALY Phone. +39 0541 756872 - Fax +39 0541 729800 info@ruthmann.it - www.ruthmann.it info@bluelift.it - www.bluelift.it

Equipment standard

- Quickly removable aluminum basket
- Basket rotation
- i-Performing electric pump (patented) with auto Start/Stop system
- · 230V power outlet in basket
- Radio remote control with interactive and multi-lingual display
- Track width adjusting system with indipendent axle
- Multi-area stabilizer setting (3 different set-up positions)
- Moment limiting device
- Automatic center position of turret
- Self Stabilizing system
- Automatic START & STOP of engines and RPM control
- Proportional and simultaneous electro-hydraulic controls
- Proportional track drive with hydraulic breaking system
- Double drive speed system with safety control
- Driving Lateral slope alarm with safety stop
- Driving possible with jib boom raised (with selector)
- Interblock outriggers/booms
- · Emergency push-button with engine stop
- Simple Emergency lowering procedure
- Hand pump for the emergency lowering of platform
- Covers on outrigger cylinder's piston rod, oil tank and emergency controls
- Modem connection plug for diagnosis/software upgrading in remote
- Produced according to EN280 norm and international safety regulation

Optional

- Air/Water tube
- Diesel engine HATZ 1B50 with automatic RPM control and Automatic START & STOP
- 110V power
- Blue Lithium pack*
- Blue Hybrid pack*
- Asymmetric stability area
- No-marking crawlers
- Go-Home function
- Custom paint work

*This option increase the overall weight of platform

Subject to change without notice

SA26

Working height, max.	26 m
Horizontal outreach, max	14,5 m/80 kg
	13,7 m/120 kg
	11,7 m/200 kg
	10,90 m/250 kg
Basket capacity	250 kg
Basket dimension	1,3m x 0,7m x 1,1m
Turret rotation	340°
Overall weight	3350 kg
Travel speed	1,5 km/h
Gradeability, max.	28%
Combustion engine	Honda iGX
Electric motor	230V - 2,2 kW